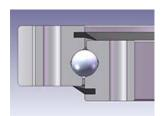
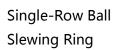
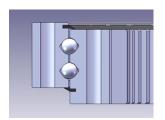


## 1) Slewing Ring





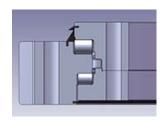




Double-Row Ball Slewing Ring







Three-Row Roller Slewing Ring





## 3) Slewing Drive



Closed Type Slewing Drive



Open Type Slewing Drive

Application :

Mobile machinery, Port machinery, Metallurgical machinery, Mining machine, Ship machinery , Light industrial machinery , Rail transit, New energy etc.



